# **Technical Specifications**

#### **ARMADILLO** Sizes

Width	Height	Fits wheelchair widths
14 in. (35.6 cm)	16 in. (40.6 cm)	14 in. to 16 in. (35.6 cm to 40.6 cm)
16 in. (40.6 cm)	16 in. (40.6 cm)	16 in. to 18 in. (40.6 cm to 45.7 cm)
18 in. (45.7 cm)	18 in. and 20 in. (45.7 cm and 50.8 cm)	18 in. to 20 in. (45.7 cm to 50.8 cm)
20 in. (50.8 cm)	18 in. and 20 in. (45.7 cm and 50.8 cm)	20 in. to 22 in. (50.8 cm wto 55.9 cm)
22 in. (55.9 cm)	18 in. and 20 in. (45.7 cm and 50.8 cm)	22 in. to 24 in. (55.9 cm to 61 cm)
24 in. (61 cm)	18 in. and 20 in. (45.7 cm and 50.8 cm)	24 in. to 26 in. (61 cm to 66 cm)

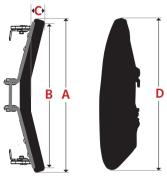


Shaped to support your every move

## Armadillo

#### Back Support

The NXT Armadillo Back Support is a multi-adjustable postural support back which features a three section modular shell with smartGEL™ Infused Visco Technology back cushion. The Armadillo is designed to adjust to fit the unique contour of the user's spine and to accommodate users with Kyphosis and other unique spinal positioning needs.



ARMADILLO Specifications	
Back Shell Weight*	

Back Shell Weight*	3.9 lb. (1.77 kg)			
Height	16 in. to 20 in. (40.6 cm to 50.8 cm)			
Width	14 in. to 24 in. (35.6 cm to 61 cm)			
Top Adjustability	40° Anterior / 20° Posterior			
Lower Adjustability	30° Anterior / 30° Posterior			
Max User Weighty	width 14"-20": 300 lb. (136 kg)			
	width 22"-24": 400 lb. (181 kg)			
*Weight based on 16" shell				

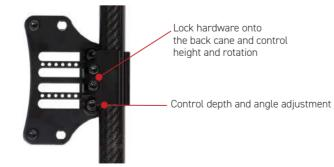
**ARMADILLO** Back Dimensions – Inches (centimeters)

Annabielo back bindibions - inches (centineters)										
	14 (35.6)	16 (40.6)	18 (45.7)	18T (45.7)	20 (50.8)	20T (50.8)	22 (55.8)	22T (55.8)	24 (61)	24T (61)
A	14 (35.6)	16 (40.6)	18 (45.7)	18 (45.7)	20 (50.8)	20 (50.8)	22 (55.8)	22 (55.8)	24 (61)	24 (61)
В	11.5 (29.2)	13.5 (34.2)	15.5 (39.4)	15.5 (39.4)	17.5 (44.5)	17.5 (44.5)	19.75 (50.1)	19.75 (50.1)	21.5 (54.6)	21.5 (54.6)
С	C 1.75 (4.44)									
D	14 (35.6)	16 i(40.6)	18 (45.7)	20 (50.)	18 (45.7)	20 (50.8 )	18 (45.7)	20 (50.8)	18 (45.7)	20 (50.8)

#### QuickFit<sup>™</sup> Mounting System

Lets you quickly and easily adjust while your client is in the chair

- Reversible for increased depth range.
- 5 in. (12.7 cm) of depth adjustment, 2.5 in. (6.4 cm) in front or behind back canes.
- Easily expandable to allow the back support to fit on wider wheelchairs (up to 2 in. wider than the back).
- Install or remove clamps without taking them apart.
- Hardware is a discreet size and provides strength and rigidity to the back support.
- Adjustable for pelvic or trunk rotation. - Fits metric & imperial tubing including, 0.75 in. to 1 in. (1.9 cm to 2.5 cm) back canes without shims.
- 25° fore/aft angle adjustment



Lock hardware onto the back cane and control height and rotation



Distributed by Rehabilitation Manufacturing Service Ltd Unit 10 Styles Close, Sittingbourne, Kent, ME10 3BF, UK. Phone: 01795 477280 Email: sales@rms-rehab.co.uk









### **OVERVIEW**

- A Able to wrap around the curve of the spine for users with Kyphosis and other unique spinal positioning needs.
- B Off-loading for spinious processes in the recessed middle channel.
- C Expandable mounting hooks allow the back support to mount on wider wheelchairs (up to 2" wider).
- Adjustable bottom plate offers individualized pelvic support at the PSIS.



# SMARTX<sup>3D</sup>

HAS REVOLUTIONIZED NXT WHEELCHAIR CUSHIONS AND BACK SUPPORTS

Our innovative smartx3D fabric offers unprecedented comfort and durability. This advanced fabric utilizes a three-layer technology that incorporates a unique air channel middle layer that draws heat and moisture away from the material. Soft, breathable, and with moisture-wicking properties, smartx3D offers the ultimate in comfort.

- Very soft and comfortable
- Antimicrobial
- Improves immersion/envelopment
- Reduces shear
- 20 times more air permeable than standard fabrics

## FEATURES



#### ADJUSTABLE SHELL FOR KYPHOSIS APPLICATIONS

Maintains pelvic support, and maximizes back surface contact for even pressure distribution.

#### ADJUSTABLE FOR LORDOSIS OR BARIATRIC APPLICATIONS

Can adjust to accommodate the gluteal shelf area.

#### OPTIONAL LATERAL CONTOUR ADD-ON

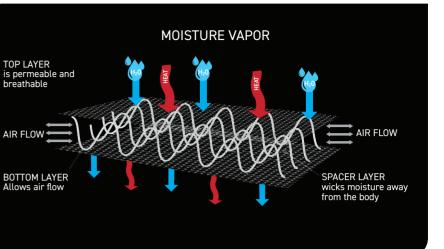
Provides additional lateral support for better postural control.

#### SmartGEL INFUSED VISCO TECHNOLOGY

#### SMARTGEL™ INFUSED VISCO TECHNOLOGY

Reduces surface temperature, drawing heat away from skin providing superior comfort and softness.





#### ARMADILLO





#### WHAT IS INCLUDED

- Lightweight aluminum three-section modular shell
- Dual density foam back cushion includes smartGEL<sup>™</sup> Infused Visco Technology
- smartx3D antimicrobial polyester 4-way stretch cover (washable)
- Installation hardware QuickFit Mounting System

#### **ACCESSORIES & OPTIONS**

- 2" lateral contour add-on
- Lateral supports
- Head supports
- Replacement cover and foam